# A Pictorial Guide to the Tephritidae of Britain and Ireland



Malcolm Storey

Version: 2 Aug 2019

#### Introduction

The standard identification keys for the British Tephritidae or Gall Flies (Diptera) largely concentrate on wing pattern and the striking body patterns of many species are hardly mentioned. This guide presents detailed photographs of males and females to redress the balance and make the flies more readily identifiable in field or lab.

The photographs are taken from standard angles and highly enlarged to enable detailed comparison with what is seen under the hand lens or stereo microscope. The PDF is supplied at high resolution so that zooming in will reveal more detail on screen than is visible at a scale of "100%".

The species are presented in alphabetical order. All the wild UK species (ie excluding those imported in fruit) are included, but many still await photography.

### **Equipment Used**

The photographs are of anaesthetised or freshly-killed Tephritidae, posed on a glass microscope slide. Most were taken with a Canon 600D or 700D dSLR and Canon MP-E65 macro lens.

Canon Macro Twin Lite MT-24EX electronic flash was used for illumination. The specimens were surrounded by a diffuser cut from the base of a polystyrene foam drinking cup to provide even illumination. The backgrounds are light grey card.

Wings were photographed on a microscope slide against a white background with gentle shading provided by a paper tube. Some were mounted in fluid under a coverslip, but most were just in air.

The images are "stacked" to attain the necessary depth of field without compromising resolution. In this technique multiple photos are taken at different levels, and then digitally combined ("stacked") using special software: in the present case Zerene Stacker (http://zerenesystems.com/cms/stacker). Camera motion and shutter was automated with a Cognisys StackShot rail (https://www.cognisys-inc.com/products/stackshot/stackshot.php).

#### Acknowledgements

I am very grateful for all the help and encouragement I received in my early days of stacking from Rik Littlefield, the author of Zerene Stacker.

Thanks are also due to Laurence Clemons for confirming some identifications.

## Acanthiophilus helianthi (Rossi, 1794)



Male: dorsal view



Female: dorsal view



Male: lateral view



Female: lateral view



Wing

### Acidia cognata (Wiedemann, 1817)

Male: dorsal view Female: dorsal view

### Acinia corniculata (Zetterstedt, 1819)

Male: dorsal view Female: dorsal view

### Anomoia purmunda (Harris, 1780)



Male: dorsal view



Female: dorsal view



Male: lateral view



Female: lateral view



Wing

### Campiglossa absinthii (Fabricius, 1805)

Male: dorsal view Female: dorsal view

Female: lateral view

Male: lateral view

### Campiglossa argyrocephala (Loew, 1844)

Male: dorsal view Female: dorsal view


### Campiglossa grandinata (Rondani, 1870)

Male: dorsal view Female: dorsal view

### Campiglossa loewiana (Hendel, 1927)

Male: dorsal view Female: dorsal view

### Campiglossa malaris (Séguy, 1934)



Male: dorsal view



Female: dorsal view



Male: lateral view



Female: lateral view



Wing

### Campiglossa misella (Loew, 1869)

Male: dorsal view Female: dorsal view

### Campiglossa plantaginis (Haliday, 1833)



Male: dorsal view



Female: dorsal view



Male: lateral view



Female: lateral view



Wing

### Campiglossa producta (Loew, 1844)

Male: dorsal view Female: dorsal view

### Campiglossa solidaginis (White, 1986)

Male: dorsal view Female: dorsal view

### Chaetorellia jaceae (Robineau-Desvoidy, 1830)



Male: dorsal view

Female: dorsal view



Male: lateral view

Female: lateral view



Wing

### Chaetorellia loricata (Rondani, 1870)



Male: dorsal view



Female: dorsal view



Male: lateral view



Female: lateral view



Wing



Female: aculeus



### Chaetostomella cylindrica (Robineau-Desvoidy, 1830)



Male: dorsal view

Female: dorsal view



Male: lateral view

Female: lateral view



Male: head - lateral view



Wing

### Chetostoma curvinerve Rondani, 1856

Male: dorsal view Female: dorsal view

### Ceratitis capitata (Wiedemann, 1824)

Male: dorsal view Female: dorsal view

### Cornutrypeta spinifrons (Schroeder, 1913)

Male: dorsal view Female: dorsal view

### Cryptaciura rotundiventris (Fallén, 1814)

Male: dorsal view Female: dorsal view

### Dioxyna bidentis (Robineau-Desvoidy, 1830)



Male: dorsal view




Female: dorsal view



Male: lateral view



Female: lateral view



Wing



Female: head, lateral

### Dithryca guttularis (Meigen, 1826)



Male: dorsal view

Female: dorsal view



Male: lateral view





Wing

### Ensina sonchi (Linnaeus, 1767)

Male: dorsal view Female: dorsal view

### Euleia heraclei (Linnaeus, 1758)



Male: dorsal view



Female: dorsal view



Male: lateral view



Female: lateral view



Wing

### Euphranta toxoneura (Loew, 1846)

Male: dorsal view Female: dorsal view

### Goniglossum wiedemanni (Meigen, 1826)

Male: dorsal view Female: dorsal view

### Merzomyia westermanni (Meigen, 1826)

Male: dorsal view Female: dorsal view

### Myopites apicatus Freidberg, 1980

Male: dorsal view Female: dorsal view

### Myopites eximius Séguy, 1932



Male: dorsal view



Female: dorsal view



Male: lateral view



Female: lateral view



Wing



Head: lateral view

### Noeeta pupillata (Fallén, 1814)



Male: dorsal view



Female: dorsal view



Male: lateral view



Female: lateral view



Wing



Female head and thorax: lateral view

## Orellia falcata (Scopoli, 1763)



Male: dorsal view



Female: dorsal view



Female: lateral view

Male: lateral view

### Oxyna flavipennis (Loew, 1844)

Male: dorsal view Female: dorsal view

### Oxyna nebulosa (Wiedemann, 1817)

Male: dorsal view Female: dorsal view

### Oxyna parietina (Linnaeus, 1758)



Male: dorsal view



Female: dorsal view



Male: lateral view Female: lateral view



Wing

#### Philophylla caesio (Harris, 1780)

Male: dorsal view Female: dorsal view

### Platyparea discoidea (Fabricius, 1787)

Male: dorsal view Female: dorsal view

### Rhagoletis alternata (Fallén, 1814)



Male: dorsal view

Female: dorsal view



Male: lateral view

Female: lateral view



Wing

#### Rhagoletis meigenii (Loew, 1844)

Male: dorsal view Female: dorsal view

# Sphenella marginata (Fallén, 1814)



Male: dorsal view



Female: dorsal view



Male: lateral view



Female: lateral view



### Stemonocera cornuta (Scopoli, 1772)

Male: dorsal view Female: dorsal view

# Tephritis bardanae (Schrank, 1803)



Male: dorsal view



Female: dorsal view



Male: lateral view



Female: lateral view



Wing

#### Tephritis cometa (Loew, 1840)

Male: dorsal view Female: dorsal view

#### Tephritis conura (Loew, 1844)

Male: dorsal view Female: dorsal view

# Tephritis divisa Rondani, 1871



Male: dorsal view



Female: dorsal view



Male: lateral view



Female: lateral view



Wing

# Tephritis formosa (Loew, 1844)



Male: dorsal view



Female: dorsal view



Male: lateral view



Female: lateral view



Wing

# Tephritis hyoscyami (Linnaeus, 1758)



Male: dorsal view



Female: dorsal view

Female: lateral view



Male: lateral view



Wing

### Tephritis leontodontis (De Geer. 1776)

Male: dorsal view Female: dorsal view

# Tephritis matricariae (Loew, 1844)



Male: dorsal view



Female: dorsal view



Male: lateral view



Female: lateral view




Wing



Female - oviscape & aculeus tip

### Tephritis neesii (Meigen, 1830)



Male: dorsal view



Female: dorsal view



Male: lateral view



Female: lateral view



Wing



Larval feeding signs on Ox-eye Daisy (*Leucanthemum vulgare*)

#### Tephritis praecox (Loew, 1844)

Male: dorsal view Female: dorsal view

### Tephritis ruralis (Loew, 1844)

Male: dorsal view Female: dorsal view

# Tephritis vespertina (Loew, 1844)



Male: dorsal view



Female: dorsal view



Male: lateral view



Female: lateral view



Wing

#### Terellia ceratocera (Hendel, 1913)

Male: dorsal view Female: dorsal view

#### Terellia colon (Meigen, 1826)



Male: dorsal view



Female: dorsal view



Male: lateral view



Female: lateral view



Male: wing



Female: wing

### Terellia fuscicornis (Loew, 1844)

Male: dorsal view Female: dorsal view

### Terellia longicauda (Meigen, 1838)



Male: dorsal view



Female: dorsal view



Male: lateral view



Female: lateral view



Wing

### Terellia plagiata (Dahlbom, 1850)

Male: dorsal view Female: dorsal view

# Terellia ruficauda (Fabricius, 1794)



Male: dorsal view



Female: dorsal view



Male: lateral view



Female: lateral view



Wing

### Terellia serratulae (Linnaeus, 1758)



Male: dorsal view



Female: dorsal view



Male: lateral view



Female: lateral view



Male: setulae on apex of outer surstylus



Wing

# Terellia tussilaginis (Fabricius, 1775)



Male: dorsal view



Female: dorsal view



Male: lateral view



Female: lateral view



Wing

# Terellia vectensis (Collin, 1937)



Male: dorsal view



Female: dorsal view



Male: lateral view



Female: lateral view



Wing

#### Terellia winthemi (Meigen, 1826)

Male: dorsal view Female: dorsal view

#### Trupanea amoena (von Frauenfeld, 1857)

Male: dorsal view Female: dorsal view

### Trupanea stellata (Fuessly, 1775)

Male: dorsal view Female: dorsal view

#### Trypeta artemisiae (Fabricius, 1794)

Male: dorsal view Female: dorsal view

### Trypeta immaculata (Macquart, 1835)

Male: dorsal view Female: dorsal view

# Trypeta zoe Meigen, 1826

Male: dorsal view Female: dorsal view

#### Urophora cardui (Linnaeus, 1758)



Male: dorsal view



Female: dorsal view



Male: lateral view



Female: lateral view




Wing




Gall on Creeping Thistle (Cirsium arvense)

### Urophora cuspidata (Meigen, 1826)



Male: dorsal view



Female: dorsal view



Male: lateral view



Female: lateral view



Wing



Female aculeus

### Urophora jaceana (Hering, 1935)



Male: dorsal view



Female: dorsal view



Male: lateral view



Female: lateral view



Wing



Female aculeus

# Urophora quadrifasciata (Meigen, 1826)



Male: dorsal view



Female: dorsal view



Male: lateral view



Female: lateral view



Wing

### Urophora solstitialis (Linnaeus, 1758)



Male: dorsal view Female: dorsal view



Male: lateral view



Wing



Female aculeus

### Urophora spoliata (Haliday, 1838)

Male: dorsal view Female: dorsal view

# Urophora stylata (Fabricius, 1775)



Male: dorsal view



Female: dorsal view



Male: lateral view



Female: lateral view



Wing

# Xyphosia miliaria (Schrank, 1781)



Male: dorsal view



Female: dorsal view



Male: lateral view



Female: lateral view



Wing